THE NATIVE

OUR BLUEPRINT, YOUR FINGERPRINT.

PLAN 719

Main Level:1,623 sq. ft.Upper Level:912 sq. ft.Lower Level:1,624 sq. ft.Total:4,159 sq. ft.

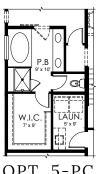


ELEVATION F

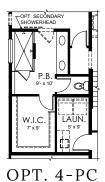
ELEVATION G w/ opt. 3-Car garage & opt. stone







OPT. 5-PC BATH



SPA

PATIO OR OPT. OPT. DECK/COVER DECK/COVER # 1 PRIMARY BEDROOM GREAT ROOM 12'-6" x 12'-6" DINING 12' x 13' DOOR REMOVED W/ FIN. BSMNT. OPT. SECONDARY SHOWERHEAD ~ 0 KITCHEN LAÜN W.I.C. ENTRY ENTRY 2-CAR GARAGE OPT. 3-CAR PORCH GARAGE STUDY

OPT. DECK/COVER #4 OPT. DECK/COVER #2

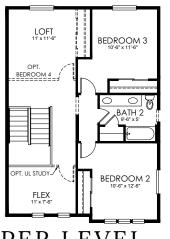
KITCHEN KITCHEN 12' x 13'

OPT. DBL. OPT. OVEN **GOURMET** KITCHEN **KITCHEN**



OPTIONAL WALKOUT

MAIN LEVEL 1,623 SF





OPT. JUNIOR SUITE

UPPER LEVEL 912 SF



VHCO.COM



Measurements are approximate. Buyers choice of features or options subject to stage of construction. In a continuing effort to enhance the product, Vantage reserves the right to modify or change floor plans, specifi cations, features, or options without prior notice.

